ROYAL SOCIETY OPEN SCIENCE

rsos.royalsocietypublishing.org

Research



Cite this article: Miklavčič M. 2018 Bistable fully developed mixed convection flow with viscous dissipation in a vertical channel. *R. Soc. open sci.* **5**: 171880. http://dx.doi.org/10.1098/rsos.171880

Received: 10 November 2017 Accepted: 5 June 2018

Subject Category:

Mathematics

Subject Areas:

applied mathematics/mechanical engineering/differential equations

Keywords:

viscous, convection, stability, dual solutions, thermal radiation, hysteresis

Author for correspondence:

M. Miklavčič e-mail: milan@math.msu.edu

Bistable fully developed mixed convection flow with viscous dissipation in a vertical channel

M. Miklavčič

Department of Mathematics, Michigan State University, East Lansing, MI 48824, USA

MM, 0000-0002-6685-897X

It is shown that unstable dual solutions in fully developed mixed convection flow in a vertical channel disappear in the presence of relatively strong thermal radiation. In this case, we have a unique stable flow at each pressure gradient. When the effect of thermal radiation is weak another branch of stable solutions is created, resulting in bistable flows. In this case, the flow exhibits hysteresis with variation of the pressure gradient. Optically, a thin radiation model is used.

1. Introduction

Dual mixed convection flows have been studied for a long time. Joseph [1,2] studied them for Couette and Poiseuille flows. Wilks & Barmley [3] observed them in boundary layers. In these cases, they established instability of one branch of flows and existence of the critical stress. Barletta et al. [4] found dual solutions in vertical channels and the existence of a critical stress (minimum pressure gradient). Instability of one branch of flows in vertical channels was established by Miklavčič [5] and by Barletta & Miklavčič [6]. These unstable dual solutions are due to the nonlinear viscous term in the energy balance equation and are discussed in detail by Barletta [7]. Here, the focus is on the effects of thermal radiation on such flows. It is shown that the dual solutions in vertical channels disappear when the effect of thermal radiation is strong enough. In this case, one unique stable flow appears at all pressure gradients and there is no critical stress. On the other hand, when thermal radiation is relatively weak, another stable branch of flows appears in addition to the unstable dual branch. This creates bistable flows and the effect of the pressure gradient on the flow exhibits hysteresis. An evaluation of parameters in the cases of water and air flows shows that both scenarios are within the realm of possibility. On the new branch of solutions, the temperature attains the maximum near the walls. Laminar flows with hysteresis are rather rare but have been observed before; see, for example, [8].

© 2018 The Authors. Published by the Royal Society under the terms of the Creative Commons Attribution License http://creativecommons.org/licenses/by/4.0/, which permits unrestricted use, provided the original author and source are credited.

momentum balance equation and the local energy balance equations can be formulated as

		Pr	ε	r			
	air	0.69	1.5	0.16			
	water	6.9	0.065	0.073			
2. Model							
We consider a fully developed viscous flow in a vertical channel between parallel plates $-L < y^* < L$							
with wall temperature T_a . Gravitational acceleration points in the direction of the negative <i>z</i> -axis. The							
flow is driven by a constant vertical pressure gradient $\partial p/\partial z^*$ and by the buoyancy force induced							
by the temperature gradient. In a fully developed regime, the velocity field is parallel to the z-axis							
and expressed by its z-component W*. Using Oberbeck–Boussinesq approximation [5,9,10], the local							

$$\rho \frac{\partial W^*}{\partial t^*} = \mu \frac{\partial^2 W^*}{\partial y^{*2}} - \frac{\partial p}{\partial z^*} + \rho g \beta (T - T_a), \qquad (2.1)$$

$$\rho c \frac{\partial T}{\partial t^*} = k \frac{\partial^2 T}{\partial y^{*2}} + \mu \left(\frac{\partial W^*}{\partial y^*}\right)^2 - \frac{\sigma (T^4 - T_a^4)}{2L}$$
(2.2)

and

$$W^* = 0, \quad T = T_a \quad \text{at } y^* = \pm L.$$
 (2.3)

Here, ρ denotes the density, μ the dynamic viscosity, β is the coefficient of thermal expansion, k is the thermal conductivity and c is the specific heat of the fluid. g is the gravitational acceleration and σ is the Stefan-Boltzmann constant.

Equation (2.1) is often stated [6,10,11] with a mean temperature

$$T_{\rm m} = \frac{1}{2L} \int_{-L}^{L} T \,\mathrm{d}y^*,$$

in place of the fixed ambient temperature T_a . Different choices produce different quantative results, but the qualitative behaviour remains the same [5,6]. The nonlinear optically thin thermal radiation approximation $\sigma(T^4 - T_a^4)$ in equation (2.2) has been used before when studying the heat transfer in a medium between parallel walls [12–14]. It is divided by 2L because the energy balance equation (2.2) is given per unit volume. In applications, one should consider replacing the Stefan–Boltzmann constant σ with one that more properly reflects absorption and reflectivity.

Using scaling

$$y = \frac{y^*}{L}, \quad t = t^* \frac{\mu}{L^2 \rho}, \quad w = W^* \frac{\rho g \beta L^2}{k}, \quad \theta = (T - T_a) \frac{(\rho g \beta L^2)^2}{k \mu}$$
 (2.4)

in equations (2.1)-(2.3) gives

$$\frac{\partial w}{\partial t} = \frac{\partial^2 w}{\partial y^2} - \Pi + \theta, \tag{2.5}$$

$$Pr\frac{\partial\theta}{\partial t} = \frac{\partial^2\theta}{\partial y^2} + \left(\frac{\partial w}{\partial y}\right)^2 - \varepsilon\theta(4 + 6r\theta + 4r^2\theta^2 + r^3\theta^3)$$
(2.6)

$$w = 0, \quad \theta = 0 \quad \text{at } y = \pm 1,$$
 (2.7)

and where

$$Pr = \frac{c\mu}{k}, \quad \varepsilon = \frac{LT_a^3\sigma}{2k}, \quad r = \frac{k\mu}{(\rho g\beta L^2)^2 T_a}, \quad \Pi = \frac{\rho g\beta L^4}{k\mu} \frac{\partial p}{\partial z^*}.$$
 (2.8)

Pr is the Prandtl number. The values ε and *r* greatly depend on *L*. Some sample values of the parameters are listed in table 1.

3. Stationary flows

The time-independent solutions of equations (2.5) and (2.6) satisfy

$$0 = w'' - \Pi + \theta \tag{3.1}$$

2

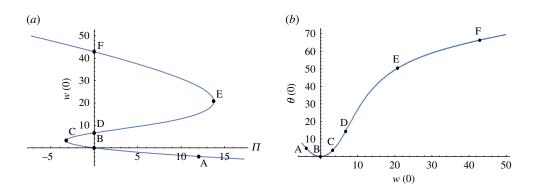


Figure 1. Stationary flows when $\varepsilon = 0.01$ and r = 0.1.

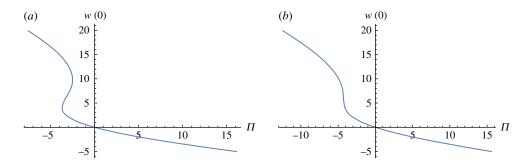


Figure 2. Stationary flows when r = 0.1 and ε increases from 0.06 (*a*) to 0.1 (*b*).

Table 2. Data for the stationary flows marked in figures 1, 3, 4 when $\varepsilon = 0.01$ and r = 0.1.

flow	П	<i>w</i> (0)	heta (0)	λ_1
A	12	—3.834986	4.608805	$-$ 1.86858 \pm 1.89609i
В	0	0	0	$-(16arepsilon+\pi^2)/(4Pr)$
С	—3.221423	3.219782	3.443091	0
D	0	6.688761	14.207656	0.60146
E	13.764045	20.771750	50.348734	0
F	0	42.864480	66.340718	—1.04022

and

$$0 = \theta'' + (w')^2 - \varepsilon \theta (4 + 6r\theta + 4r^2\theta^2 + r^3\theta^3), \tag{3.2}$$

on the interval (-1, 1) and boundary conditions given by (2.7). Symmetry implies

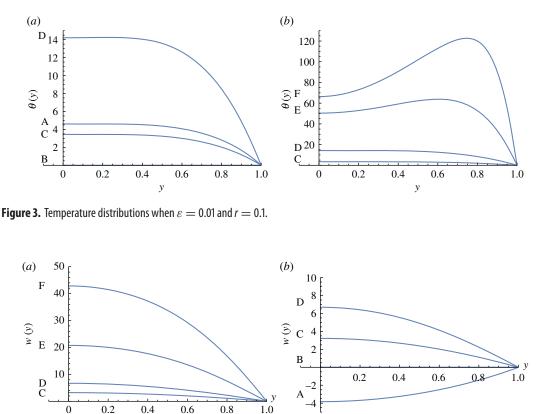
$$w'(0) = \theta'(0) = 0$$
 and $w(1) = \theta(1) = 0.$ (3.3)

For any given values of Π , w(0), $\theta(0)$, we get at most one solution of (3.1)–(3.3). We pick one of the three and use the two-dimensional Newton's method to find the other two values so that the two conditions $w(1) = \theta(1) = 0$ are met. Some sample values are listed in table 2.

A good overview of stationary flows is shown in figure 1 for the case when $\varepsilon = 0.01$ and r = 0.1. Using data for water in table 1, we get similar curves.

If ε (or *r*) is increased, the second turning point E moves to the left and it disappears as shown in figure 2. Using data for air in table 1, we get a curve that is a bit more stretched out than the curve in figure 2*b*.

If ε (or *r*) is decreased, the second turning point E moves to the right towards infinity. When $\varepsilon = 0$, the no radiation case, there is no second turning point and no third branch and we are left with the mixed convection flows studied before [5,6]. As $\varepsilon \to 0$, the flow marked by D on figure 1*a*,*b* approaches the flow called completely passive natural convection flow with w(0) = 6.111 and $\theta(0) = 13.155$ [15]—which are



4

rsos.royalsocietypublishing.org R. Soc. open sci. 5: 171880



Figure 4. Velocities when $\varepsilon = 0.01$ and r = 0.1.

not too far from the values given in table 2 for D. However, the transition $\varepsilon \rightarrow 0$ is rather complicated far from the origin as the radiation term is a singular perturbation at high temperatures.

The rest state is at point B in figure 1 where $\Pi = w = \theta = 0$. Along the path from B to F, the temperature monotonically increases, as shown in figure 3. However, the temperature increases also as we move on the lower branch towards A. Observe that the temperature is much higher near the wall at F.

Figure 4 shows that velocities monotonically increase all the way from A to F. In the no radiation case, back flows were found [5,6]; however, in the region of the values of parameters considered here, there are no back flows. When moving from B towards F in figure 1, velocity profiles start having inflection points at D, just as in the no radiation case, even though this is not obvious in figure 4.

If one were to use T_m in place of T_a in equation (2.1), then the stationary solutions would be exactly the same provided that the pressure gradient is shifted as follows:

$$\Pi_{\text{using }T_{\text{m}}} = \Pi - \int_{0}^{1} \theta \, \mathrm{d}y.$$

4. Stability

Let w, θ be even stationary solutions of (3.1)–(3.3) at some Π . If perturbations

 $w(y) + u_1(y, t)$ and $\theta(y) + u_2(y, t)$

satisfy equations (2.5)-(2.7), then

$$\frac{\partial u_1}{\partial t} = \frac{\partial^2 u_1}{\partial y^2} + u_2 \tag{4.1}$$

$$Pr\frac{\partial u_2}{\partial t} = \frac{\partial^2 u_2}{\partial y^2} + 2w'\frac{\partial u_1}{\partial y} + \left(\frac{\partial u_1}{\partial y}\right)^2 - \varepsilon u_2(4(1+r\theta)^3 + 6(1+r\theta)^2ru_2 + 4(1+r\theta)r^2u_2^2 + r^3u_2^3)$$
(4.2)

and
$$u_1 = 0$$
, $u_2 = 0$ at $y = \pm 1$. (4.3)

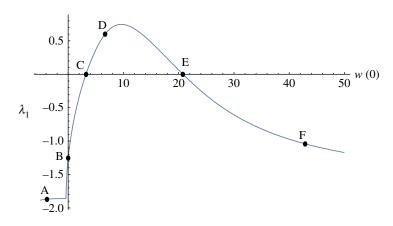


Figure 5. The leading eigenvalue, when Pr = 2, $\varepsilon = 0.01$ and r = 0.1.

This system can be considered as an abstract evolution equation

$$\frac{\partial u}{\partial t} + Au = f(u), \tag{4.4}$$

of $u = (u_1, u_2)$ in $(L^2(-1, 1))^2$, where the linear operator A is given by

$$(Au)_1 = -u_1'' - u_2, \quad (Au)_2 = \frac{-u_2'' - 2w'u_1' + 4\varepsilon(1 + r\theta)^3 u_2}{Pr}, \tag{4.5}$$

with the domain $D(A) = (W_0^1(-1, 1) \cap W^2(-1, 1))^2$ and

$$f(u)_1 = 0, \quad f(u)_2 = \frac{(u_1')^2 - \varepsilon r u_2^2 (6(1 + r\theta)^2 + 4(1 + r\theta)r u_2 + r^2 u_2^2)}{Pr}.$$
(4.6)

One can prove that (4.4) is a semilinear parabolic equation [16,17] and that *A* has compact resolvent. Hence, the well-known stability theory for semilinear parabolic equations (see, for example, [17]) can be applied to show that (nonlinear) stability of stationary solutions w, θ is determined by the eigenvalues of *A*. $-\lambda$ is an eigenvalue of *A* if there exists a non-trivial solution of

$$\lambda v = v'' + \tau, \tag{4.7}$$

$$Pr\,\lambda\tau = \tau'' + 2w'v' - 4\varepsilon(1+r\theta)^3\tau\tag{4.8}$$

$$v = \tau = 0$$
 at $y = \pm 1$. (4.9)

We will denote by λ_1 the eigenvalue with the largest real part. If $\text{Re}(\lambda_1) < 0$, then all solutions of the nonlinear equation (4.4) that are initially small enough will decay (p. 265 in [17]). Hence, all small perturbations will decay if $\text{Re}(\lambda_1) < 0$. If $\text{Re}(\lambda_1) > 0$, then one can find arbitrarily small perturbations of the stationary solution which evolve according to the nonlinear equation (4.4) to eventually become larger than a fixed threshold (p. 266 in [17]).

The central difference approximations were used to discretize (4.7) and (4.8) and then the eigenvalues of the corresponding matrix were calculated. Richardson extrapolation was used to improve accuracy. For reference values, see table 2. For the rest state $w = \theta = \Pi = 0$, the eigenvalues are equal to

$$-\frac{(n\pi)^2}{4}$$
 and $-\frac{16\varepsilon + (n\pi)^2}{4Pr}$, where $n = 1, 2, ...,$ (4.10)

hence the rest state is always stable.

Figure 5 shows the leading eigenvalue of stationary flows mentioned above. Observe that $\lambda_1 > 0$ between C and E, hence the flows on the middle branch in figure 1 are unstable and the flows on the upper and the lower branches in figure 1 are stable.

The change of stability occurs at exactly the turning points C and E, as the following argument proves. Consider the solutions w and θ of (3.1)–(3.3) as functions of $\xi = w(0)$ and define

$$v = \frac{\partial w}{\partial \xi}$$
 and $\tau = \frac{\partial \theta}{\partial \xi}$.

and

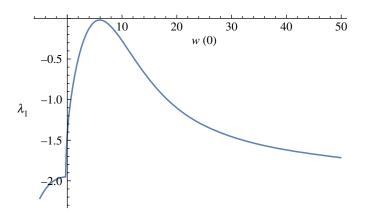


Figure 6. The leading eigenvalue, when Pr = 2, $\varepsilon = 0.1$ and r = 0.1.

If we differentiate (3.1)–(3.3) with respect to ξ and keep using prime to denote $\partial/\partial y$, we obtain

$$\frac{\partial \Pi}{\partial \xi} = v'' + \tau, \tag{4.11}$$

$$0 = \tau'' + 2w'v' - 4\varepsilon(1 + r\theta)^{3}\tau$$
(4.12)

and

 $v' = \tau' = 0$ at y = 0, $v = \tau = 0$ at y = 1, v(0) = 1. (4.13)

At the turning points $\partial \Pi / \partial \xi = 0$; hence, at the turning points (4.7)–(4.9) have a non-trivial solution, with $\lambda = 0$. This shows an existence of eigenvalue $\lambda = 0$ at the turning points and, in the range of parameters under consideration, this happens to be the leading eigenvalue.

As the branch between C and E in figure 1 consists of unstable stationary solutions, flow velocities and temperatures exhibit hysteresis with variation of the pressure gradient.

If ε (or *r*) is increased, the unstable bump in figure 5 moves down until it sinks into the negative half-plane near $\varepsilon = 0.1$ (figure 6), indicating stability of all solutions.

If ε (or *r*) is decreased, the unstable bump on figure 5 moves up. When $\varepsilon = 0$, the leading eigenvalue simply increases after the turning point [5,6]. Introduction of radiation $\varepsilon > 0$ has a stabilizing effect, which is rather obvious in view of equation (2.6).

5. Direct evolution calculation

Starting with any initial velocity and temperature distributions, one would expect that evolution equations (2.5)–(2.7) would make those distributions approach the nearest stable stationary solution. To illustrate this, we chose initial distributions to be

$$w(0, y) = 0, \quad \theta(0, y) = (1 - y^2)\theta_{\max} \quad \text{for } -1 \le y \le 1,$$
(5.1)

i.e. we start with a stationary heated fluid, and we let w and θ evolve according to equations (2.5)–(2.7) with no imposed pressure gradient ($\Pi = 0$). Results are presented for the case when $\varepsilon = 0.01$, r = 0.1(effect of thermal radiation is weak) and Pr = 2.

When a stationary fluid, under no pressure gradient, is initially heated slightly, buoyancy starts the fluid motion, but then the fluid returns to the resting state. This is a normal expected outcome and it always happens when the effect of thermal radiation is strong enough. However, when $\varepsilon = 0.01$, r = 0.1 the effect of thermal radiation is weak, and when the maximum initial temperature θ_{max} is sufficiently large, the fluid state approaches the stable equilibrium F on the upper branch in figure 1. During the approach to the stable equilibrium F, the fluid sustains high temperatures near the wall.

For values of $\theta_{\text{max}} \leq 28$, the solution approaches the rest state B. The average temperature simply decays to 0. The average velocity starts at zero, peaks and then decays to 0. A typical example can be seen in figure 7. The decay is exponential for both, and the decay rate approaches the first eigenvalue as time increases. The observed decay rate of the average temperature near t = 10 is -1.2532, while the first eigenvalue is -1.2537. Note also that the solution must pass close to the unstable stationary flow D.

When $\theta_{\text{max}} \ge 29$, the solution approaches the stable solution on the upper branch. An example is shown in figure 8. Note that on the upper branch the temperature in the middle of the channel is 66,

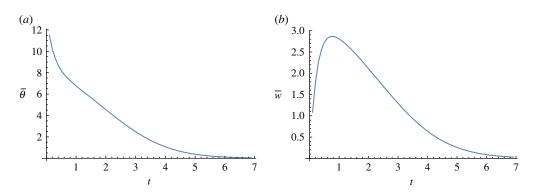


Figure 7. (*a*) Average temperature ($\overline{\theta}$) and (*b*) average velocity (\overline{w}) when $\theta_{max} = 20$ in (5.1).

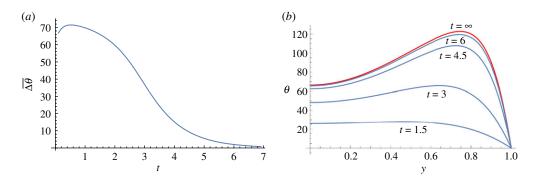


Figure 8. Approach to the stable solution F in figure 1 when $\theta_{max} = 40$ in (5.1). (*a*) The average difference between the temperature at time *t* and the limiting temperature. (*b*) The temperature distributions at times 1.5, 3, 4.5, 6 and ∞ —the limiting one.

and its maximum near the wall is about 123, yet in its basin of attraction is the state with temperature distribution that has maximum 29 in the centre—and 0 velocity. Hence, it has a 'large' basin of attraction. The decay of the average difference between the solution and the limiting solution is exponential, and the decay rate of the average temperature difference near t = 10 is -1.0396, which matches well with the first eigenvalue $\lambda_1 = -1.0402$.

6. Conclusion

A new kind of stable convection flows of a viscous fluid are shown to exist when the effect of thermal radiation is weak. They attract flows that are initially sufficiently hot. The maximum temperature of the new flows is attained near the walls, which may trigger interaction with the wall. Flows exhibit hysteresis with variation of the pressure gradient.

When the effect of thermal radiation is strong enough, the unstable dual branch disappears. In this case, we get a unique flow at each pressure gradient and there is no critical stress.

Data accessibility. This work does not have any experimental data. Competing interests. I have no competing interests. Funding. There was no external funding for this project.

References

- Joseph DD. 1964 Variable viscosity effects on the flow and stability of flow in channels and pipes. *Phys. Fluids* 7, 1761–1771. (doi:10.1063/1.2746774)
- Joseph DD. 1965 Stability of frictionally-heated flow. *Phys. Fluids* 8, 2195–2200. (doi:10.1063/ 1.1761180)
- Wilks G, Barmley JS. 1981 Dual solutions in mixed convection. *Proc. R. Soc. Edinb. A* 87, 349–358. (doi:10.1017/S03082105000 15262)
- 4. Barletta A, Magyari E, Keller B. 2005 Dual mixed convection flows in a vertical channel. *Int. J. Heat*

Mass Transf. 48, 4835–4845. (doi:10.1016/j.ijheat masstransfer.2005.05.036)

 Miklavčič M. 2015 Stability analysis of some fully developed mixed convection flows in a vertical channel. Z. Angew. Math. Mech. 95, 982–986. (doi:10.1002/zamm.201400248)

- Barletta A, Miklavčič M. 2016 On fully developed mixed convection with viscous dissipation in a vertical channel and its stability. *Z. Angew. Math. Mech.* 96, 1457–1466. (doi:10.1002/zamm. 201500266)
- Barletta A. 2015 On the thermal instability induced by viscous dissipation. *Int. J. Thermal Sci.* 88, 238–247. (doi:10.1016/j.ijthermalsci.2014.02.009)
- Yang Z, Igarashi H, Martin M, Hu H. 2008 An experimental investigation on aerodynamic hysteresis of a low-Reynolds number airfoil. In Proc. 46th AIAA Aerospace Sciences Meeting and Exhibit, Reno, NV, 7–10 January 2008. Reston. VA: AIAA.
- 9. White FM. 2006 Viscous fluid flow, 3rd edn. Boston, MA: McGraw-Hill.

- Barletta A. 2009 Local energy balance, specific heats and the Oberbeck-Boussinesq approximation. *Int. J. Heat Mass Transf.* 52, 5266–5270. (doi:10.1016/ j.ijheatmasstransfer.2009.06.006)
- Barletta A, Zanchini E. 1999 On the choice of the reference temperature for fully-developed mixed convection in a vertical channel. *Int. J. Heat Mass Transf.* 42, 3169–3181. (doi:10.1016/S0017-9310(99) 00011-3)
- Sohn CH, Kim JS, Chung SH, Maruta K. 2000 Nonlinear evolution of diffusion flame oscillations triggered by radiative heat loss. *Combust. Flame* 123, 95–106. (doi:10.1016/S0010-2180(00)00148-6)
- 13. Christiansen EW, Tse SD, Law CK. 2003 A computational study of oscillatory extinction of

spherical diffusion flames. *Combust. Flame* **134**, 327–337. (doi:10.1016/S0010-2180(03) 00112-3)

- Miklavčič M, Moore A, Wichman I. 2005 Oscillations and island evolution in radiating diffusion flames. *Combust. Theory Modell.* 9, 403–416. (doi:10.1080/ 13647830500293099)
- Miklavčič M, Wang CY. 2011 Completely passive natural convection. Z. Angew. Math. Mech. 91, 601–606. (doi:10.1002/zamm.201000030)
- Henry D. 1981 Geometric theory of semilinear parabolic equations. Berlin, Germany: Springer.
 Milloviči M. 1999 Applied functional analysis and parabolic equations.
- Miklavčič M. 1998 Applied functional analysis and partial differential equations. River Edge, NJ: World Scientific Publishing Co. Inc.